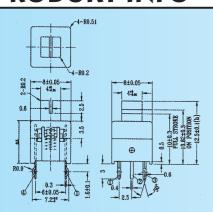
ERTICAL PUSH SWITCH PRODUKT-INFO

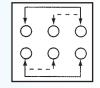




PB-22E28 (NON-LOCK)

Rating: 0.1A 30V DC Function: 2P2T

Operating Force: 300gf ± 100gf





NON-SHORTING



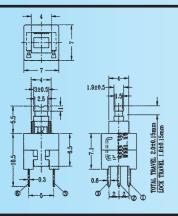
NON-SHORTING

NON-SHORTING



Function: 2P2T Operating Force: 150gf ± 50gf





13.6

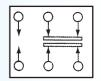


PB-22E27 (SELF-LOCK) PB-22E37 (NON-LOCK) PB-22E27T (SELF-LOCK/C TERMINAL)

PB-22E37T (NON-LOCK/C TERMINAL)

Rating: 0.1A 30V DC Function: 2P2T

Operating Force: 140gf ± 30gf





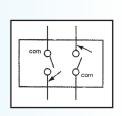
NON-SHORTING

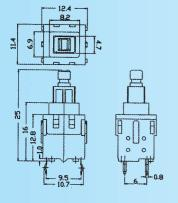
PB-22E32 (SELF-LOCK)

Rating: 3A 12V DC Function: 2P1T



Operating Force: 350gf ± 150gf







PB-22E33 (SELF-LOCK)

Rating: 3A 12V DC Function: 2P1T

Operating Force: 350gf ± 150gf

